# The Changing Dentist Workforce

#### The Newest Data from HPI

March 9, 2022



ADA American Dental Association®

#### HPI Health Policy Institute


ADA American Dental Association\*



Marko Vujicic Chief Economist & VP ADA Health Policy Institute Brad Munson Senior Research Analyst ADA Health Policy Institute



- Latest data on key dentist workforce characteristics
  - Number of practicing dentists
  - Age, gender, race/ethnicity breakdown
  - Solo vs. group practice and practice ownership
- Big picture takeaways for the future



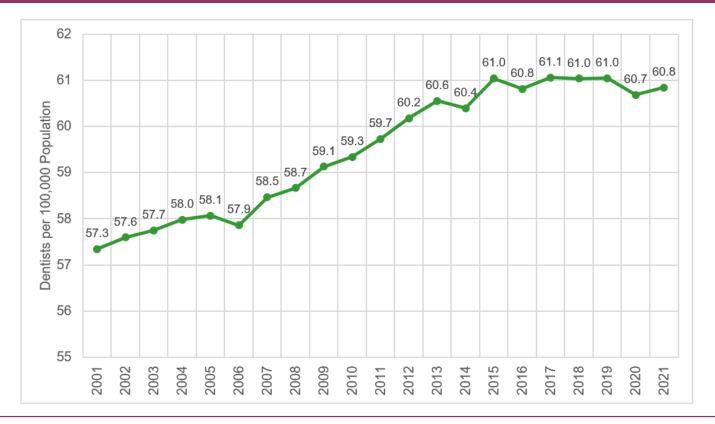


#### New on ada.org/hpi





#### Dentists per 100,000 Population

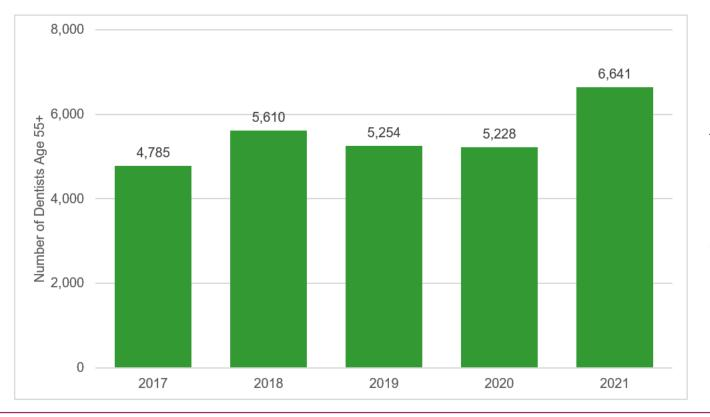


The number of dentists per capita is stable.

HPI Health Policy Institute

ADA American Dental Association\*

#### Dentists Aged 55 and Older Exiting the Workforce per Year



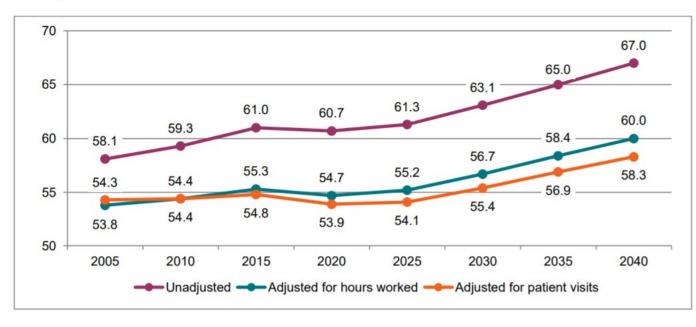
A higher share of dentists aged 55 and older left the workforce in 2021. This is likely related to the pandemic.



ADA American Dental Association\*

### Dentists per 100,000 Population, Projected

Figure 1: Historical and Projected Dentists per 100,000 Population in the U.S., Baseline Scenario

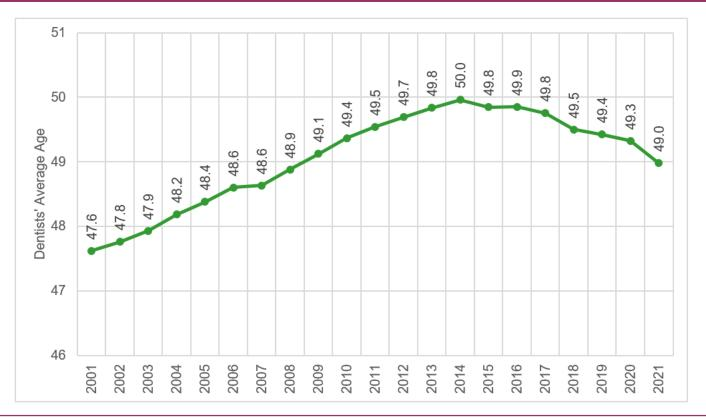


We predict that the number of dentists per capita will remain stable through 2025 and then increase.

Retirement #s are expected to shrink while graduate #s will not, beginning in 2025.



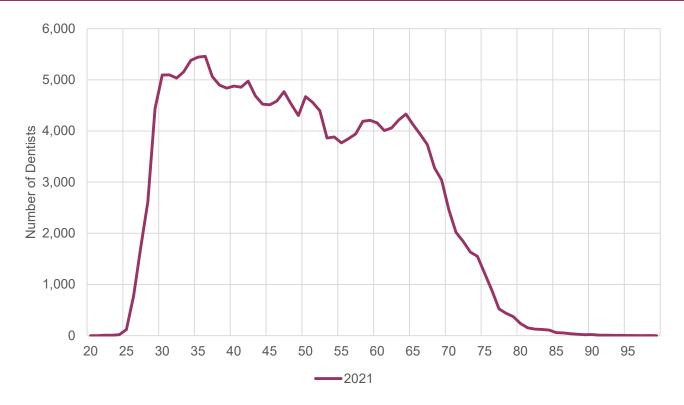
#### Dentists' Average Age



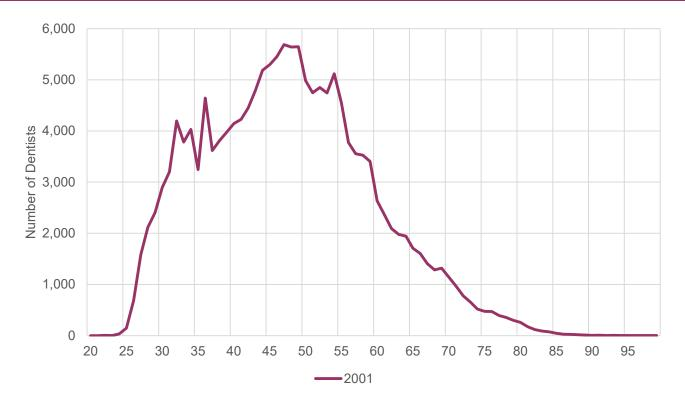
The dentist workforce is getting younger, on average.

HPI Health Policy Institute

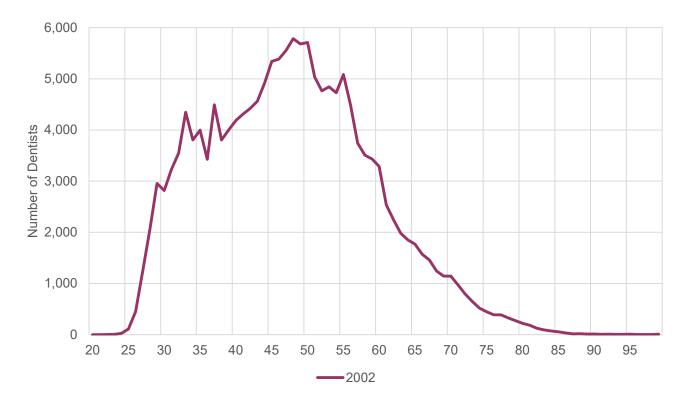
ADA American Dental Association\*



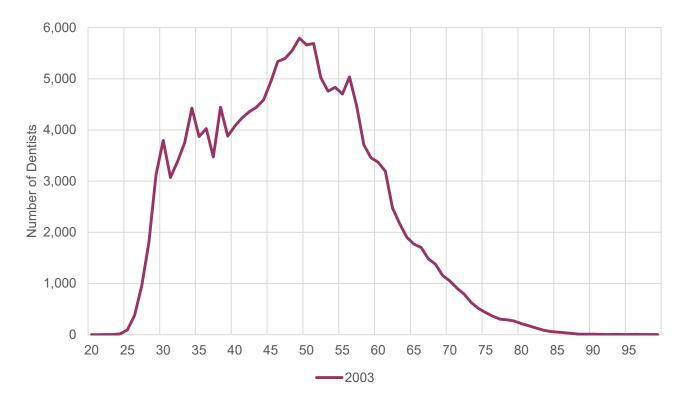




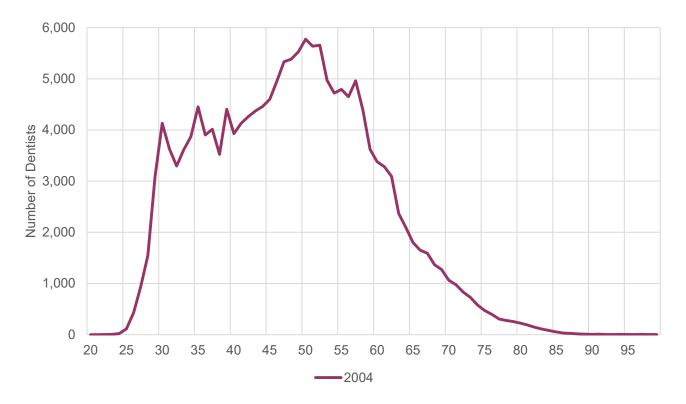




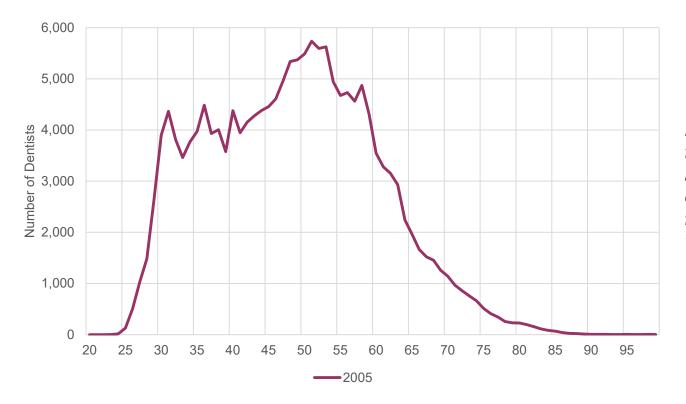




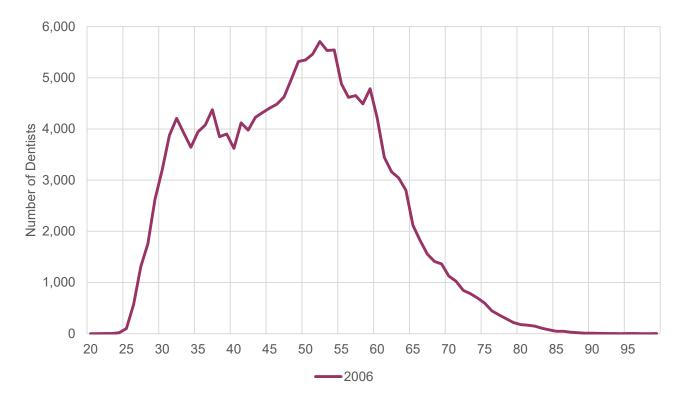




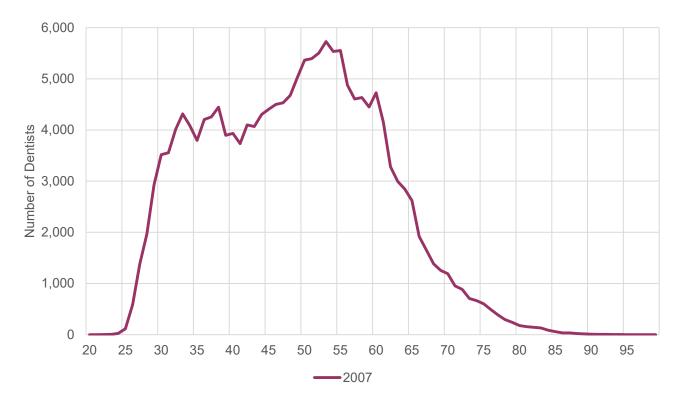




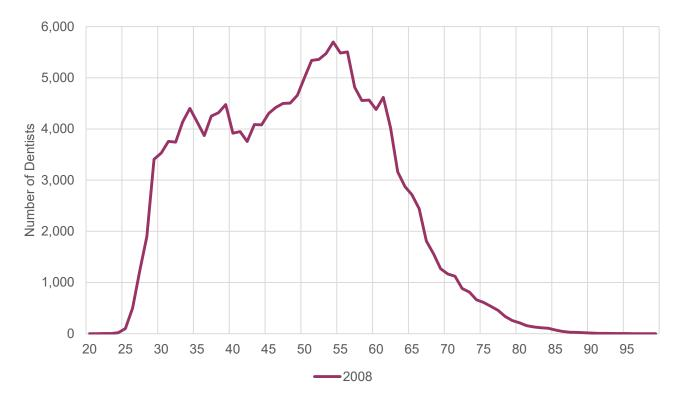




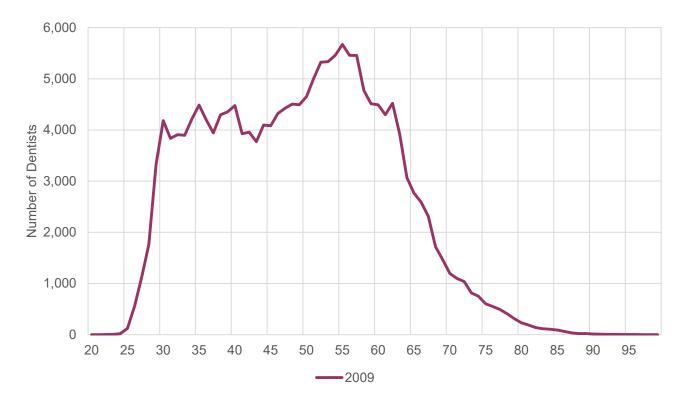




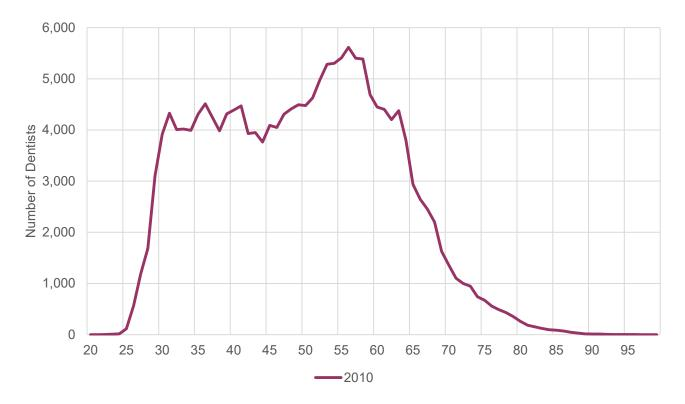




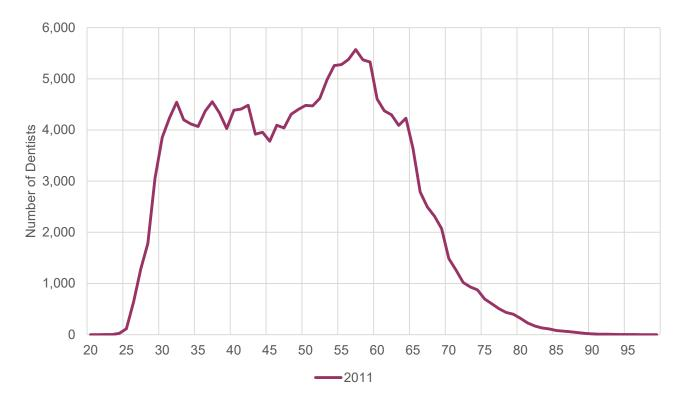




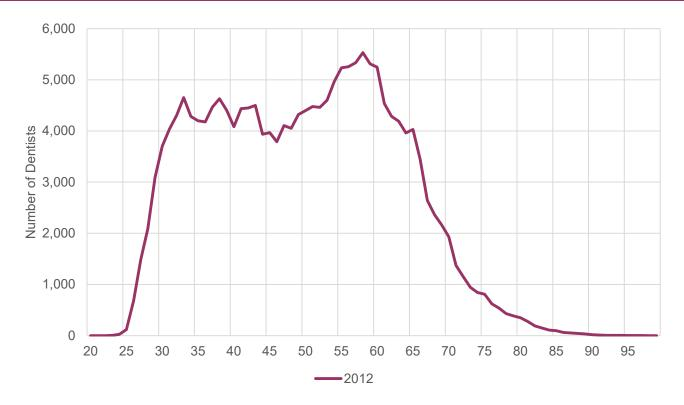




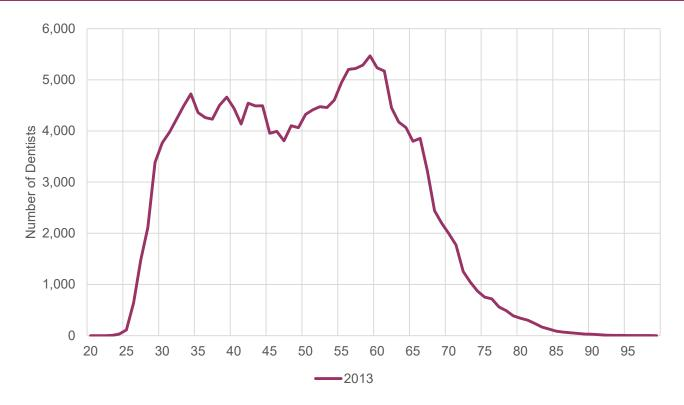








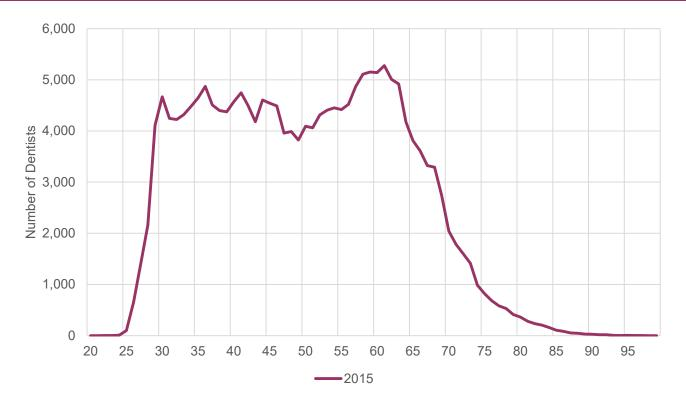




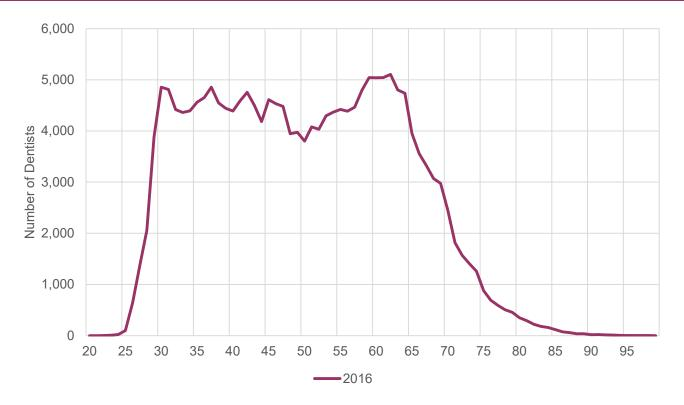




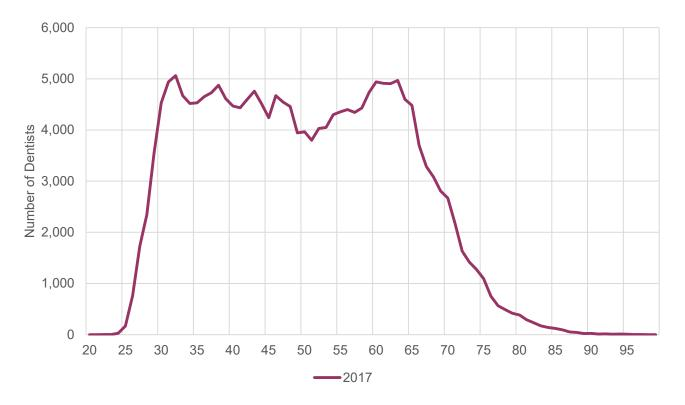








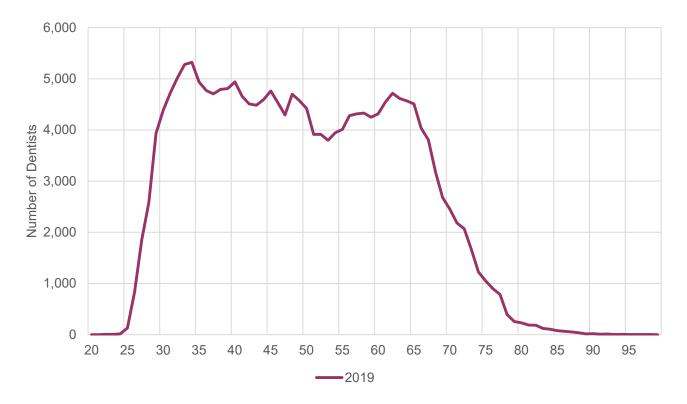








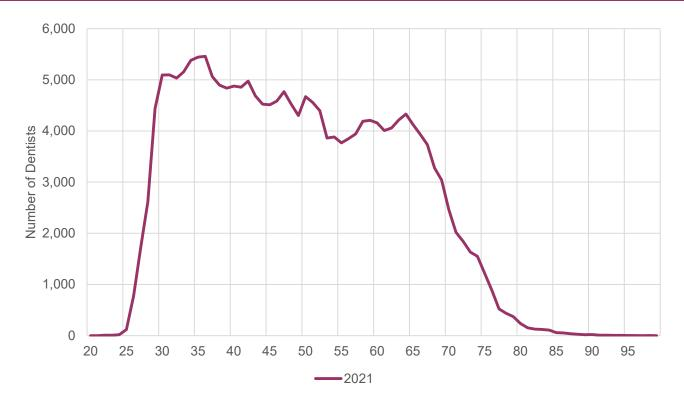






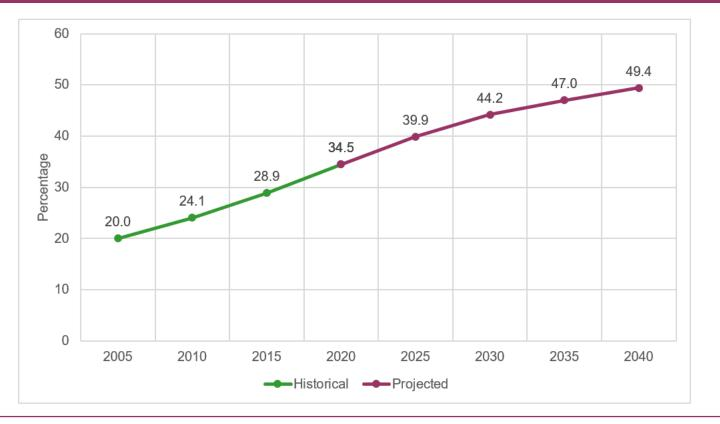








#### Female Share of the Dentist Workforce

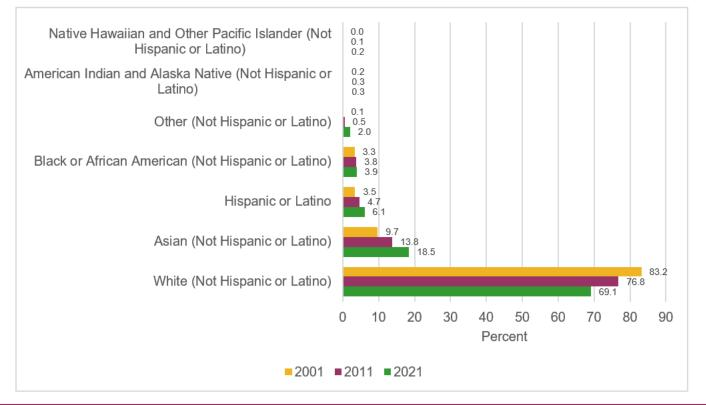


We predict gender parity in the dentist workforce by 2040.



ADA American Dental Association\*

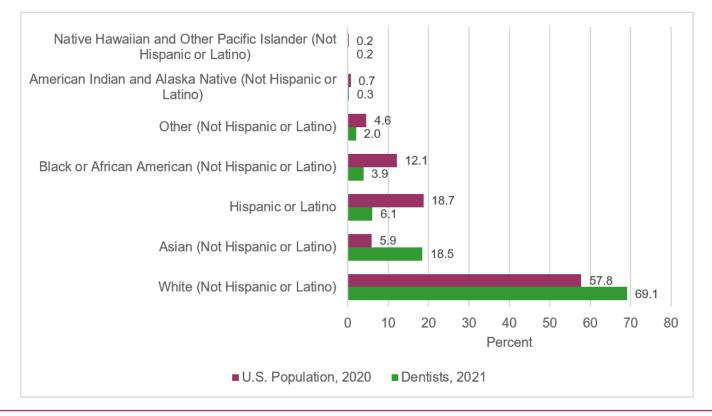
#### **Dentist Workforce Race/Ethnicity**



From 2001 to 2021, the share of the dentist workforce that is White has decreased, while for Asian and Hispanic or Latino it has increased.



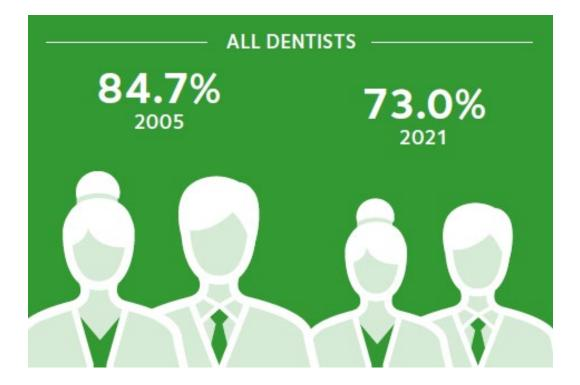
#### Race/Ethnicity of the U.S. Population and Dentist Workforce



The dentist workforce skews more Asian and White when compared to the U.S. population. In contrast, it skews less Hispanic and Black.



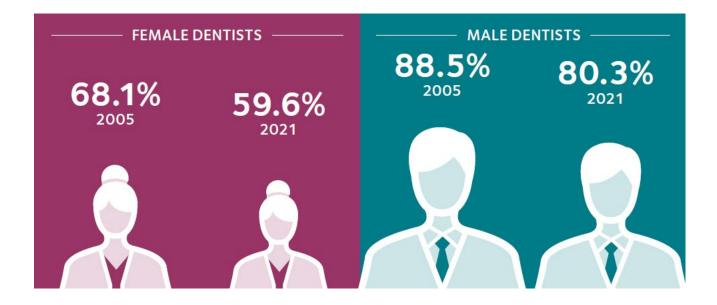
#### **Ownership Status of Private Practice Dentists**



Practice ownership rates continue to decline.



#### **Ownership Status of Private Practice Dentists**



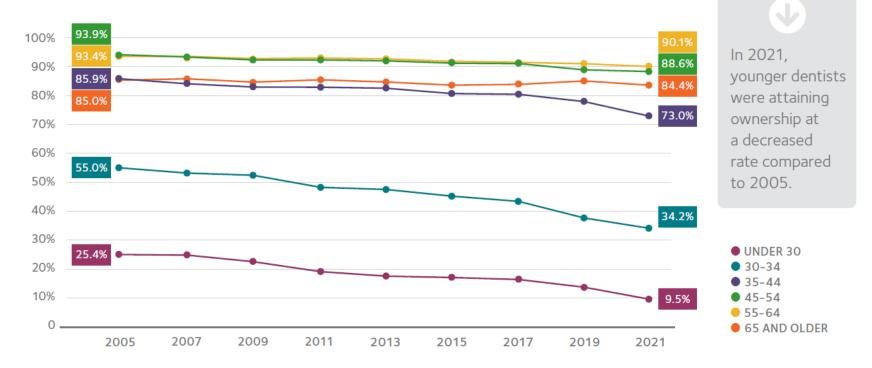
Female dentists have been consistently less likely than male dentists to own their practice.

Ownership rates for male and female dentists are declining.



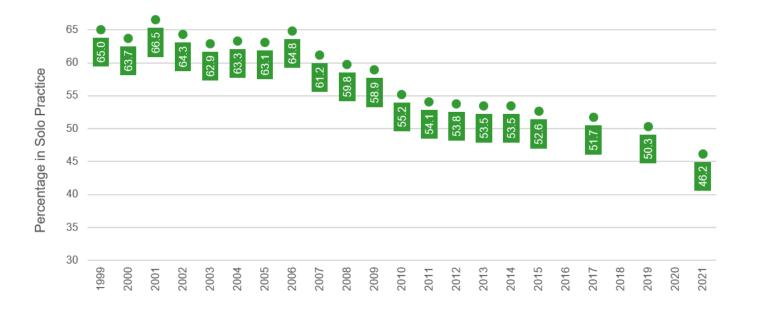
#### **Ownership Status of Private Practice Dentists**

#### PERCENTAGE OF DENTISTS IN PRIVATE PRACTICES WHO ARE OWNERS, BY AGE GROUP



HPI Health Policy Institute

#### Percentage of Private Practice Dentists in Solo Practice



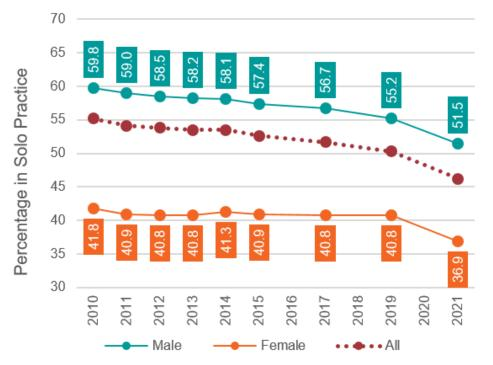
Solo practice continues to decline. The pandemic has accelerated this trend.



ADA American Dental Association\*

#### Percentage of Private Practice Dentists in Solo Practice

**BY GENDER** 

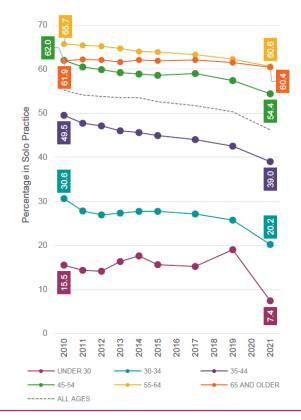


The gender shift in the workforce is likely to significantly accelerate the trend away from solo practice. But both male and female dentists are seeing this trend.



ADA American Dental Association\*

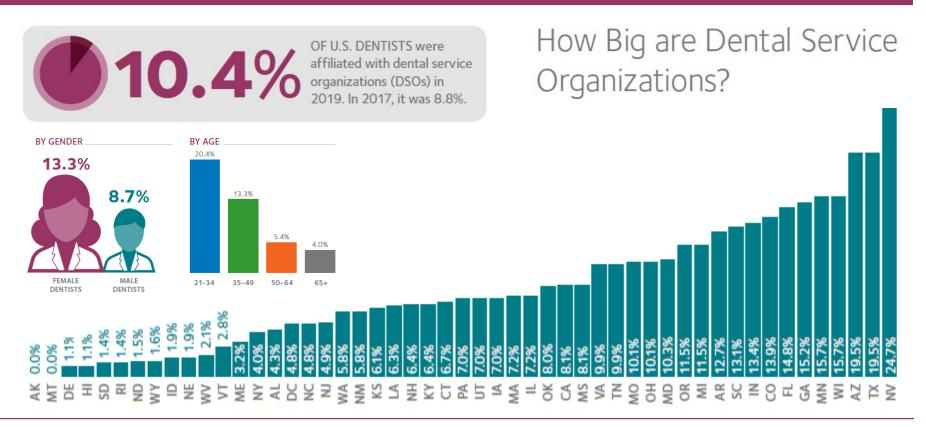
#### Percentage of Private Practice Dentists in Solo Practice



While a decrease in the prevalence of solo practices is seen among all dentists, the trend is pronounced among younger dentists.



#### **Practice Consolidation Accelerates**



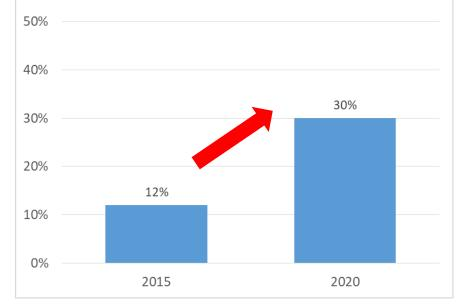
Health Policy Institute

ADA American Dental Association®

#### **Practice Consolidation Accelerates**

entists of tomorrow 2020: An analysis of the results of the balance of the balaacce of the balance of the balan	SOCIATION REPORT	
et of Holya at Austmited Internet, Son S., San	D20 ADEA Survey	7 of U.S. Dental School Seniors
	e of Policy and Educational Research, 53 NN, Ruise 800, Washington, 64 of Columbia 20001, USA <b>espendence</b> In G. (Instate, Ph.D. MAIK, Senior Presidence of Policy and Education arch, 655 K Sta NW, Suite 800, Washing- 02 20001, USA.	Furgose/Objectives: This study examines the journey of U.S. dental schools protocols enviro class of 200.7 to the induces on an dher invortants in borrestores in the increasment in their carrest. Methods: The study is an analysis of the results of the ADFA Survey of Dental School Science, 2002 Graduating Class. Each Values: ADFA Survey of Dental School Science, 2002 Graduating Class. Each Values: ADFA Survey of Dental School Science, 2003 Graduating Class. Each Values: ADFA Survey of Dental School Science, 2003 Graduating Class. Each Value Class were compared with the accredited U.S. dental school. Science, 2004 Graduating Class. Each Values are provided with the Values of the science of the Value Class. The Survey of Dental School Science, 2004 Graduating Class. Each Values are classed by the observation of those decided by the interpret of Value Value Class were comparations to practice dentisty, the responses indicated a high level of readiness they outperfusions requested with the COVID to pandemic did not affect their plans they graduation. (EVA) and a 300 and 2004 graduation intereaded to join a Denna decided by the 2003 respondents who planed to go into Admende Gradual School Science, 2004 graduation intereaded to join a Denna decided by the approximation respondents (Moh Qualtare Classes) and 2004 graduation intereaded to join a Denna School Science (Science and Advarda Value Classes) and the 2003 respondents who planet Des partice their dental decide value intereaded to join a Denna Science Classes and the planet of the 2004 respondent who planet Des partice their stemptal science of the Advard Science of the 2004 respondent who planet Des partice their dental decide value intereaded to join a Denna Science Classes and the David Partice Science (Science Classes) and Science and Partice Advarda Science (Science Classes) and Edual decide value intereaded who and values and the accelerade (Advarda Science Classes) and Edual decide values and the Advarda Science Classes and Partice Science Classe

#### Percent of Dental School Seniors Entering Private Practice who Plan to Join a DSO





### Key Takeaways

- Our latest data confirm key trends in the dentist workforce: dentists are getting younger, more likely to be female, more likely to be non-White. Solo practice is disappearing and fewer dentists own their practice. Moreover, due to various factors, these trends are about to accelerate.
- We're at a point where there is a sharp generational divide in the dentist workforce: We have a large number of young dentists in the workforce and a large number of retirement-age dentists.
- The COVID-19 pandemic appears to have accelerated the practice modality shifts.





#### @ADAHPI

#### ADA.org/HPI



**ADA.org/HPIConsulting** 

**ADA** American Dental Association<sup>®</sup>

#### hpi@ada.org

