# The Impact of COVID-19 on the Dental Care Sector

Insights from Data for Week of September 7<sup>th</sup>





ADA American Dental Association®



Moderator Marko Vujicic Chief Economist & VP ADA Health Policy Institute



Presenter Chelsea Fosse Senior Health Policy

Analyst ADA Health Policy Institute



Panelists Ann Battrell CEO

American Dental Hygienists' Association



Candice Chen Associate Professor of Health Policy and Management George Washington University Michael Graham Senior Vice President ADA Division of Government and Public Affairs Roger Levin CEO Levin Group





- 1. Update on the latest data from HPI economic impact of COVID-19 tracking poll.
- 2. 'Question of the Week' data focusing on testing, vaccination, and financial relief programs.
- 3. The latest consumer sentiment data related to dental visits.



# HPI Impact of COVID-19 Tracking Poll

- Bi-weekly poll beginning March 23<sup>rd</sup>.
- Core measures: Status of your practice, volume of patients, PPE supply.
- "Question(s) of the Week".
- Nationally representative sample of about 4,000 dentists. State level data is available for many states.
- Links to reports and interactive data dashboard available at <u>www.ada.org/hpi</u>.



#### What is the current status of your dental practice?

Week of March 23		76.0%		18.9%
Week of April 6		79.5%		17.6%
Week of April 20		79.4%		17.2%
Week of May 4	27.9%	56.59	%	12.7%
Week of May 18	10.8%	53.9%	28.5%	6.9%
Week of June 1	19.7%	70.4%		7.1%
Week of June 15	33.8%		62.9%	
Week of June 29	41.7%		55.5%	
Week of July 13	41.6%		56.3%	
Week of July 27	44.5%		54.3%	
Week of August 10	47.6%		51.3%	
Week of August 24	48.8%		49.9%	
Week of September 7	48.3% 50.5%			

Insight: As of the week of September 7<sup>th</sup>, nearly 99% of dental practices in the U.S. were open. This has remained largely unchanged over the past month.

DSO-affiliated and group practices are more likely to report "business as usual" *in terms of patient* volume.

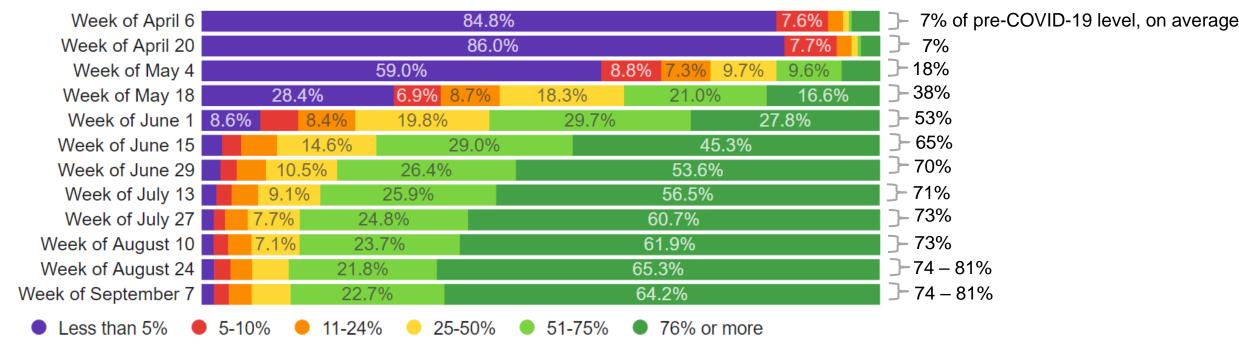
Open and business as usual Open but lower patient volume than usual

Closed but seeing emergency patients only • Closed and not seeing any patients

**Health Policy Institute** 

How does this week compare to what is typical in your practice, in terms of ... \*

**Total Patient Volume** 



Insight: Nationally, patient volume is leveling off. Patient volume in dental practices is estimated at 74 - 81% of pre-COVID-19 levels as of the week of September 7<sup>th</sup>.



#### Is your dental practice paying staff this week?

Week of March 23	27.3% 44.6%		28.1%			
Week of April 6	10.7%	45.4%		43.8%		
Week of April 20	12.7%	41.9%		45.4%	45.4%	
Week of May 4	32.5%	35.9% 31.6%		31.6%		
Week of May 18	ł	58.1%		26.5%	15.4%	
Week of June 1		77.0%			17.5%	
Week of June 15	84.8%				12.4%	
Week of June 29	87.3%				10.3%	
Week of July 13	89.8% 8.2%			8.2%		
Week of July 27	91.6% 7.1%					
Week of August 10	93.8%					
Week of August 24	94.0%					
Week of September 7	94.0%					

Insight: Staffing in dental practices is stabilizing and is at 94% of pre-COVID-19 levels the week of September 7<sup>th</sup>.

Yes, fully 🛛 🗧 Yes, partially 🖉 🛑 Not paying any staff



#### [If non-owner dentist] Are YOU being paid this week?

Week of May 4	13.7%	29.8%		56.5%			
Week of May 18	27.3% 3		37.9%	34.89		%	
Week of June 1	46.2%			36.1%		17.7%	
Week of June 15		58.7%			30.9%	10.4%	
Week of June 29	64.8%			27.8%	7.4%		
Week of July 13	70.6%			21.3%	8.0%		
Week of July 27	75.1%				19.6%	6	
Week of August 10	73.3%			20.9%			
Week of August 24	78.4%			17.2	2%		
Week of September 7	78.4%				15.8	%	

Yes, fully 🥚 Yes, partially 🔴 Not being paid at all

#### [If Not Being Paid at All] Are you currently receiving unemployment benefits?

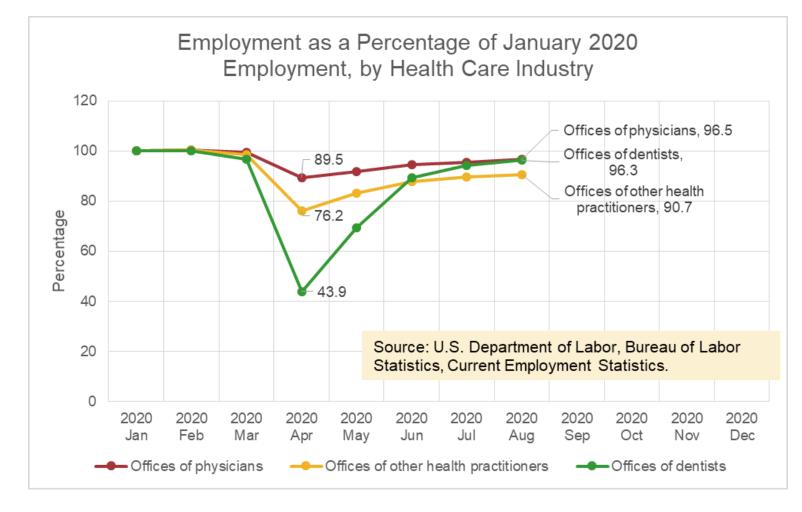
144						
VVee	k of May 4	57.4%		19.9%	7.9%	14.8%
Week	of May 18	56.7%		20.1%	7.6%	15.6%
Week	c of June 1	60.7%		12.4%	2	21.3%
Week	of June 15	50.0%		10.0%		
Week	of June 29	50.0%	11	.5%	34.6%	
Week	of July 13	41.4%	<mark>6.9%</mark> 10.3	3%	41.4%	
Week of July 27 35.3%		11.8%	4	47.1%		
Week of August 10		35.3%		52.	9%	
Week of	August 24	46.2%	7.7%		46.2%	
Week of Se	ptember 7	35.3%		52.	9%	
Yes I've applied, but have not received any benefits yet						

Insight: Employee dentists have seen the biggest lingering employment effect. Less than 80% of employee dentists were being paid fully as of the week of September 7<sup>th</sup>.

For those not being paid at all, about one-third were receiving unemployment benefits.

No, I have not applied

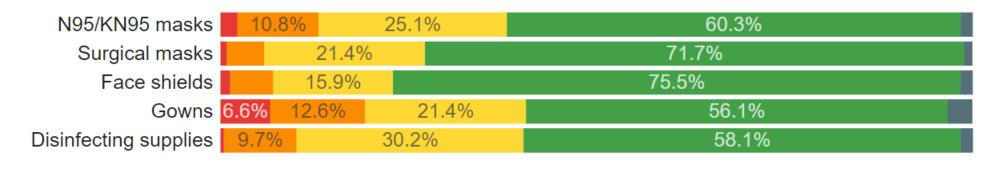
#### PI Health Policy Institute



Insight: BLS data show employment in dental offices in August was at 96% of pre-COVID-19 levels, in line with data from HPI's survey.

HPI Health Policy Institute

#### How many days' worth of the following PPE does your practice have at this time?

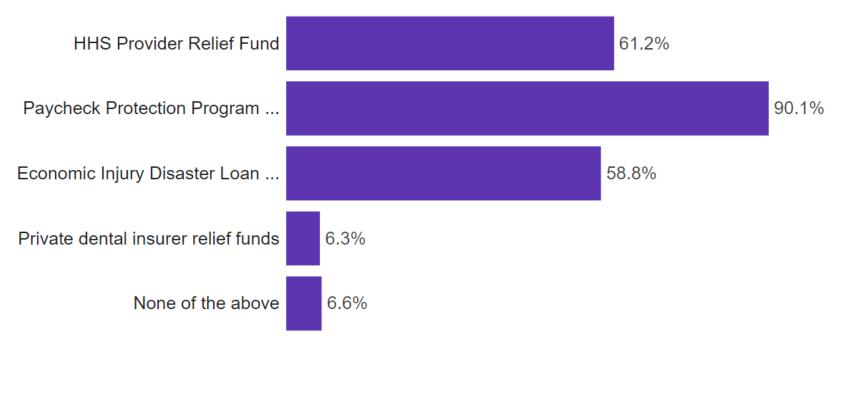


● 0 days ● 1 to 7 days ● 8 to 14 days ● More than 14 days ● Not sure

Insight: PPE availability in dental practices has been stable over the past month. Gowns and N95/KN95 masks remain the biggest issue, as well as disinfecting supplies.



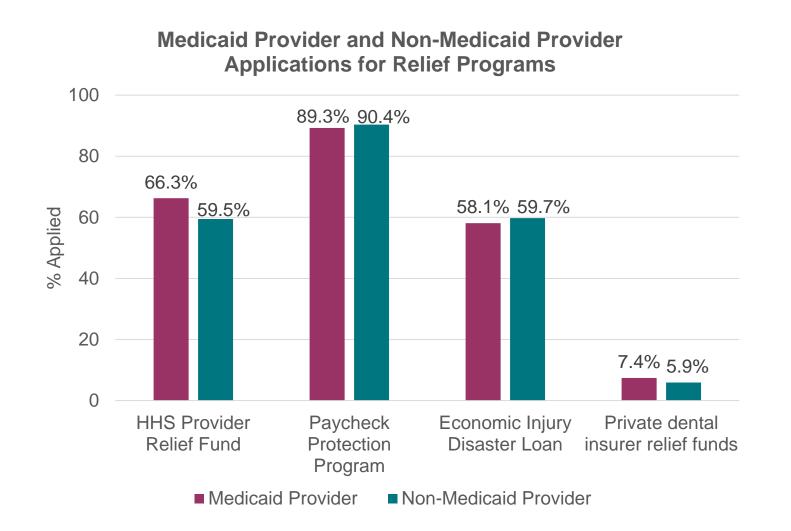
Have you applied for funds from any of the following relief programs? (Check all that apply.)



Insight: About 93% of dentists applied for some form of financial relief. The most popular programs have been the PPP, the HHS Provider Relief Fund and the Economic Injury Disaster Loan.

Dentists in solo and small group practices were more likely to apply for these programs than dentists in large group practices.

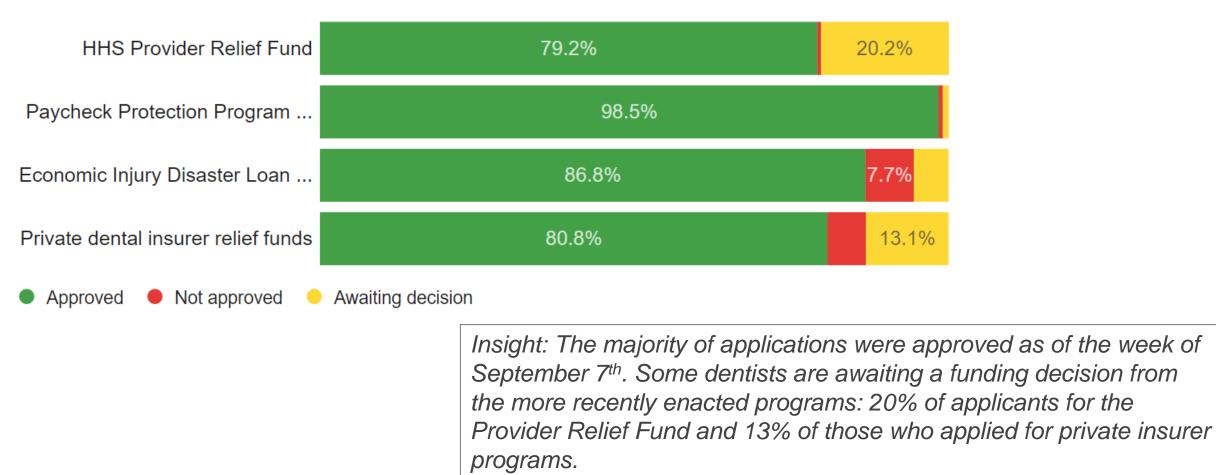




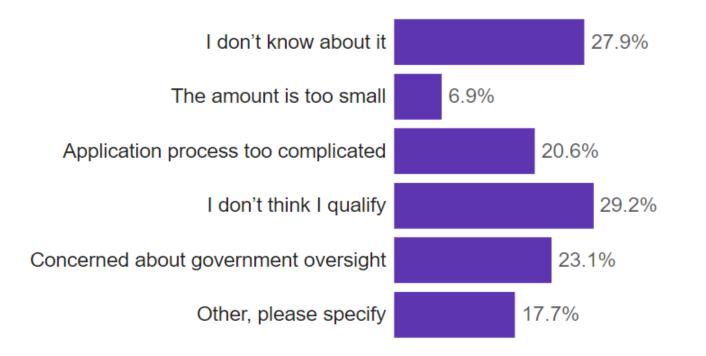
Insight: Medicaid providers were slightly more likely to apply for the HHS Provider Relief Fund.

HPI Health Policy Institute

#### [If applied] What is the current status of your relief program application?

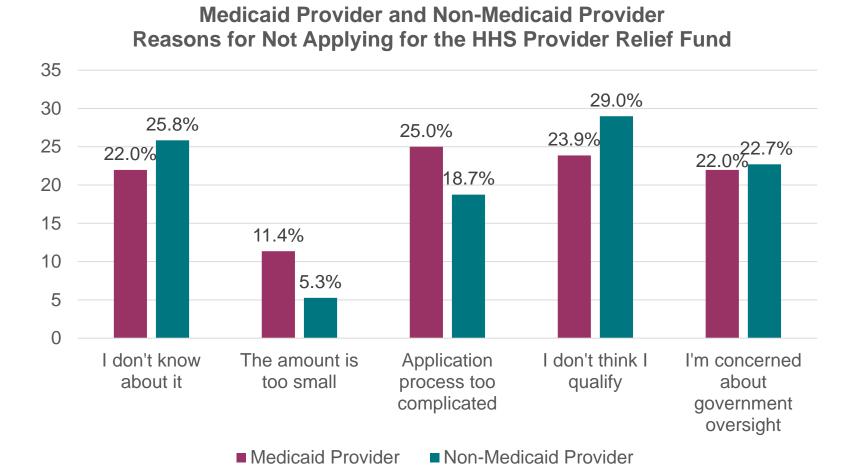


#### Why have you not applied to the HHS Provider Relief Fund? (Check all that apply.)



Insight: Among dentists who did not apply for the HHS Provider Relief Fund, the most common reasons were that they did not think they qualified or did not know about the program. All practicing dentists are eligible.





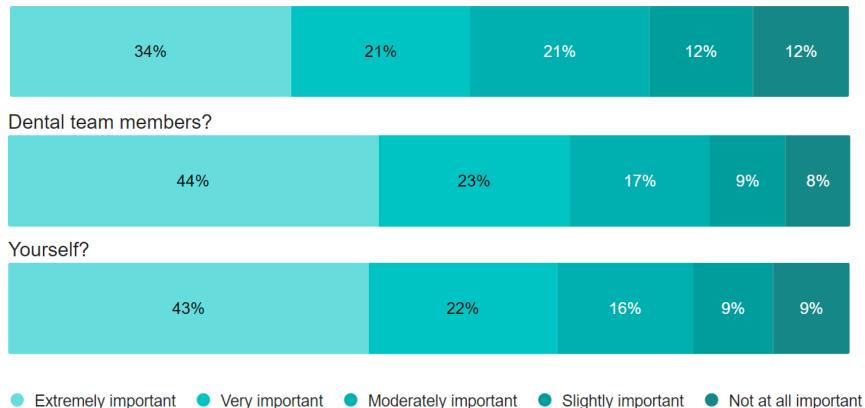
Insight: Non-Medicaid providers were more likely to report that they did not know about or thought they did not qualify for the HHS Provider Relief Fund.

Medicaid providers were more likely to indicate that the amount was too small and the application process was too complicated.



How important do you think it is to have rapid, point-of-care COVID-19 testing for...

Patients?



Insight: About two-thirds of dentists think it is extremely or very important to have rapid, point-of-care COVID-19 testing for their team and themselves. The availability of testing for patients in the office was of slightly lesser *importance.* 



#### How important do you think it is to have rapid, point-of-care COVID-19 testing for...

Dental team members?

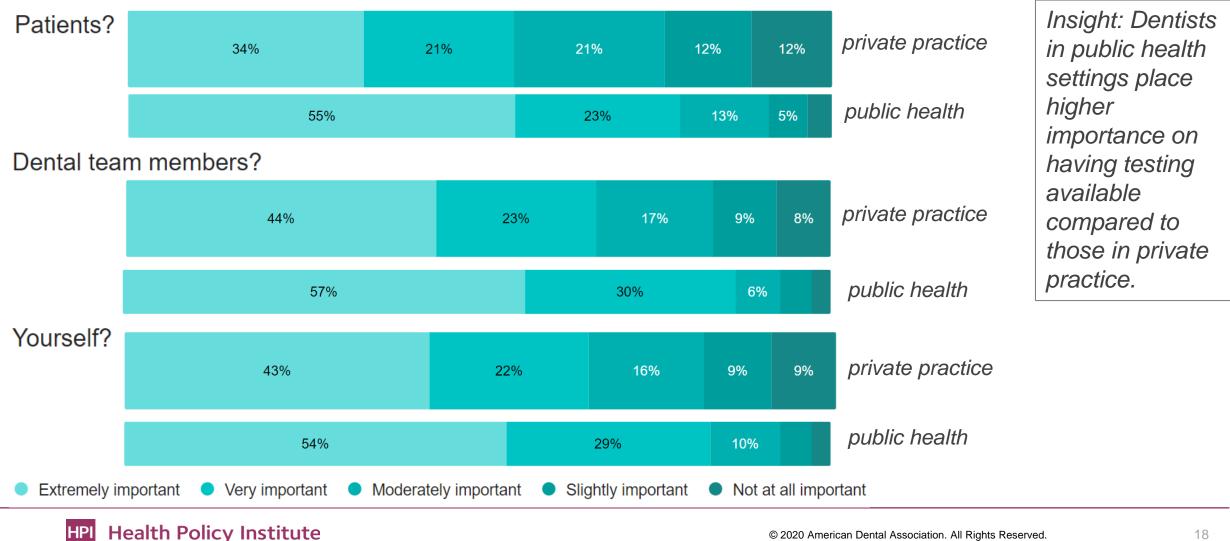
BY DSO AFFILIATION



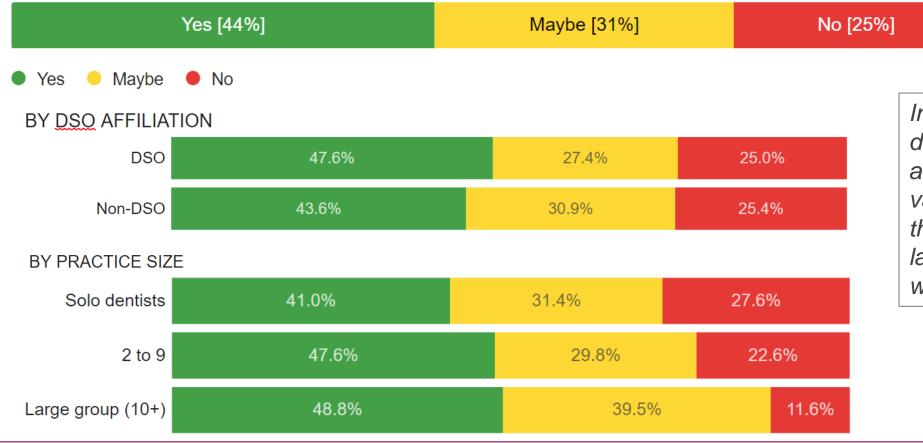
Insight: Dentists who are affiliated with a DSO, practice in large groups, or are older believe it is more important to have rapid, point-of-care COVID-19 testing available.

HPI Health Policy Institute

#### How important do you think it is to have rapid, point-of-care COVID-19 testing for...



Assuming that dentists in your state were permitted to do so, would you be willing to administer COVID-19 vaccines to patients in your office? ALL RESPONDENTS



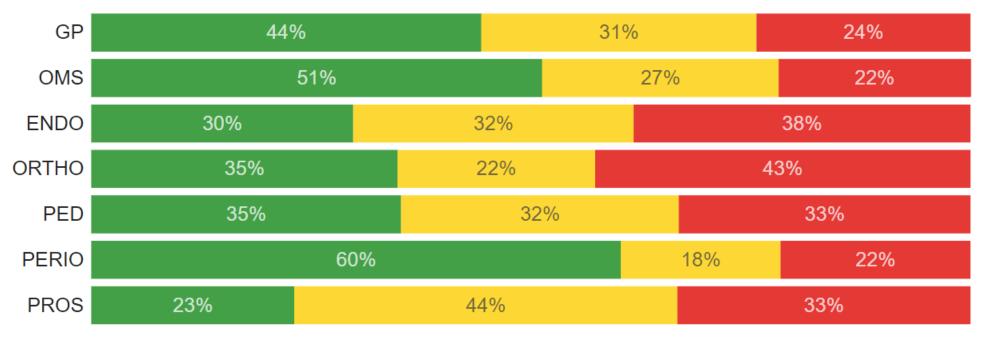
Insight: Less than half of dentist would be willing to administer COVID-19 vaccines to patients in their offices. Dentists in large group practices were more willing.

ADA American Dental Association®

HPI

**Health Policy Institute** 

Assuming that dentists in your state were permitted to do so, would you be willing to administer <u>COVID</u>-19 vaccines to patients in your office?



Insight: Periodontists and oral surgeons are the most willing to administer vaccines in their practices. Prosthodontists and endodontists are the least willing.



Assuming that dentists in your state were permitted to do so, would you be willing to administer COVID-19 vaccines to patients in your office?

Yes [44%]	Maybe [31%]	No [25%]		Dentists in private practice
Yes [67%]	Ma	ybe [19%]	No [14%]	Dentists in public health settings

Insight: Dentists in public health settings would be more willing to administer vaccines to patients compared to dentists in private practice.



# Insights from Consumer Polling



#### AMERICA STANDS AT AN INFLECTION POINT.

Consumers are now more concerned about the economy than the health crisis. What does that mean as our society attempts to go back to normal? We just completed the fourth wave of a twice-monthly tracking study that listens to the voice of the consumer.

Through surveys, in-depth interviews, social media analyses, and online dial tests, we address a variety of timely questions:

- What's it going to take to bring consumers back?
- Where is the greatest pent-up demand?
- What will the new normal look like?
- How do employers and employees navigate a workplace return?





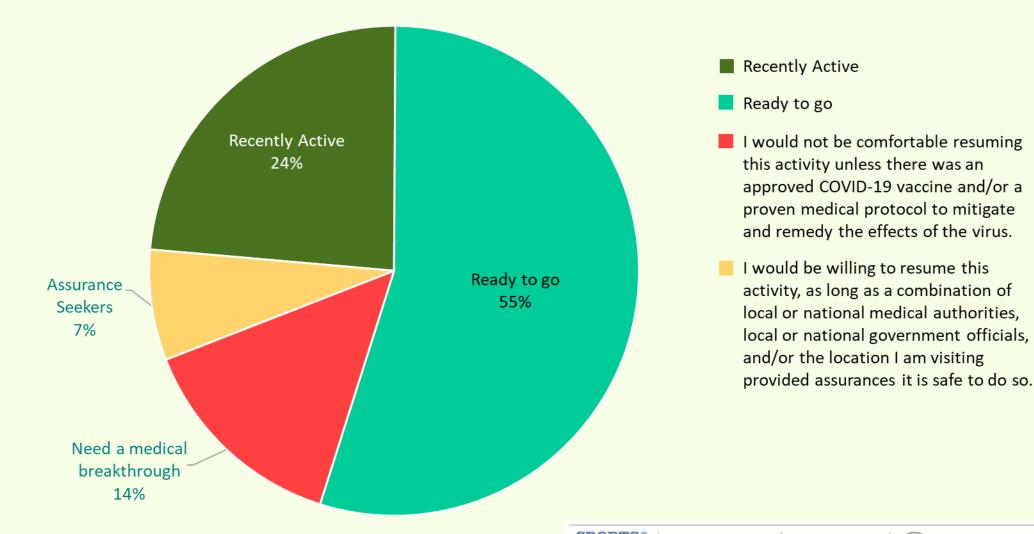


We partnered with Engagious, a leading consumer research firm, to explore consumer sentiment toward visiting the dentist during the pandemic.



# **READY OR NOT: VISIT A DENTIST'S OFFICE**

Which of the following conditions is closest to your current point of view... Visit a dentist's office



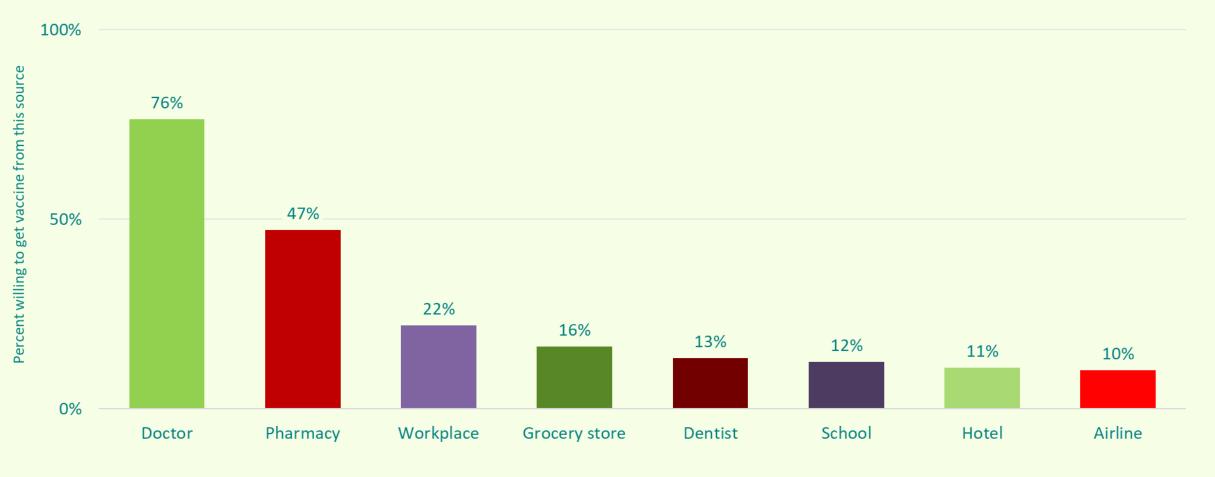
R 🔘 K K

2020 BACK TO NORMAL BAROMETER

Engagious

# PUBLIC DOES NOT SEE DENTISTS AS ADMINISTERING VACCINES

From which of the following sources would you be willing to get a COVID-19 vaccine once one becomes available? (Check all that apply)



SPORTS&

Engagious

R 🔘 K K

**2020** BACK TO NORMAL BAROMETER

# Key Take-Aways from September 7<sup>th</sup> Data

- Recovery: As of the week of September 7<sup>th</sup>, 99% of dental offices in the U.S. were open and patient volume was estimated at 74 81% of pre-COVID-19 levels. Staffing was at 94% of pre-COVID-19 levels. These values have been roughly unchanged over the past month and suggest we are reaching a "steady state" of economic activity in dental offices.
- **Financial Relief:** Over 90% of dentists have applied for financial relief, most commonly the Paycheck Protection Program, HHS Provider Relief Fund, and Economic Injury Disaster Loan. The vast majority received funds. Among those who did not apply for the HHS Provider Relief Fund, the most common reasons were not knowing about it or believing they were ineligible.
- **Testing:** About two-thirds of dentists think it is important to have rapid, point-of-care COVID-19 testing for their team and themselves. Roughly half believe the same for patients in the office. There is variation by DSO affiliation, practice size, and dentist age. Dentists in public health settings placed more importance on testing than dentists in private practice.
- Vaccination: Less than half of dentists polled would be willing to administer COVID-19 vaccines to patients in their offices. About a third would "maybe" consider it, while 25% are unwilling. There was some variation by practice size, with dentists in large group practices more willing. Dentists in public health settings were more willing to administer COVID-19 vaccines than dentists in private practice.
- **Consumer Sentiment:** About 15% of patients will not return to the dentist until a vaccine or proven treatment is available. The public, at least currently, do not rank dental offices high as locations they would be willing to get a COVID-19 vaccine.





ADA American Dental Association®



Moderator Marko Vujicic Chief Economist & VP ADA Health Policy Institute



Presenter Chelsea Fosse Senior Health Policy

Analyst ADA Health Policy Institute



Panelists Ann Battrell CEO

American Dental Hygienists' Association



Candice Chen Associate Professor of Health Policy and Management George Washington University Michael Graham Senior Vice President ADA Division of Government and Public Affairs Roger Levin CEO Levin Group





ADA.org/HPI



**ADA.org/HPIConsulting** 

**ADA** American Dental Association<sup>®</sup>

hpi@ada.org

