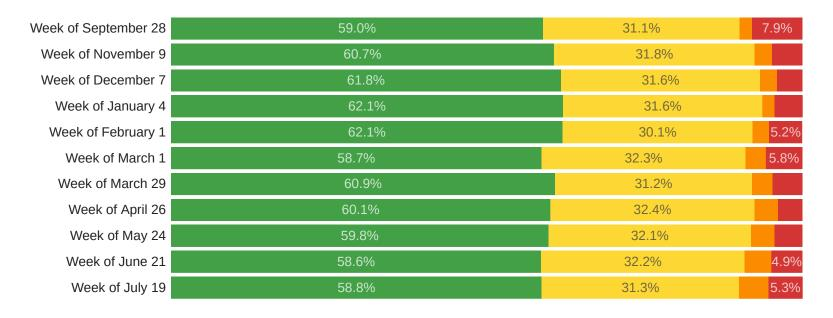


Economic Questions - Wave 11 (Week of July 19)

Which of the following best describes your current employment status?



Full-time as a dental hygienistPart-time as a dental hygienistSemi-retired as a dental hygienist

Not employed as a dental hygienist



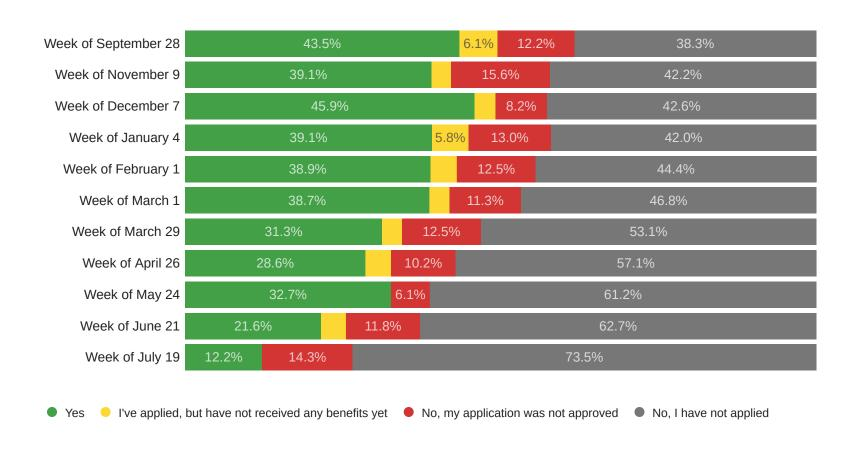


Data table: Employment status by wave

Employment status:	Wave 1	Wave 2	Wave 3	Wave 4	Wave 5	Wave 6	Wave 7	Wave 8	Wave 9	Wave 10	Wave 11
	Week of Sept 28	Week of Nov 9	Week of Dec 7	Week of Jan 4	Week of Feb 1	Week of Mar 1	Week of Mar 29	Week of April 26	Week of May 24	Week of June 21	Week of July 19
Full-time	59.0%	60.7%	61.8%	62.1%	62.1%	58.7%	60.7%	60.1%	59.8%	58.6%	58.8%
Part-time	31.1%	31.8%	31.6%	31.6%	30.1%	32.3%	31.2%	32.4%	32.1%	32.3%	31.3%
Semi-retired	2.0%	2.7%	2.6%	2.0%	2.6%	3.2%	3.3%	3.7%	3.7%	4.2%	4.7%
Not employed	7.9%	4.8%	4.0%	4.4%	5.2%	5.8%	4.7%	3.8%	4.4%	4.9%	5.3%
Number	4,543	1,439	1,549	1,629	1,397	1,146	1,446	1,303	1,115	1,064	959

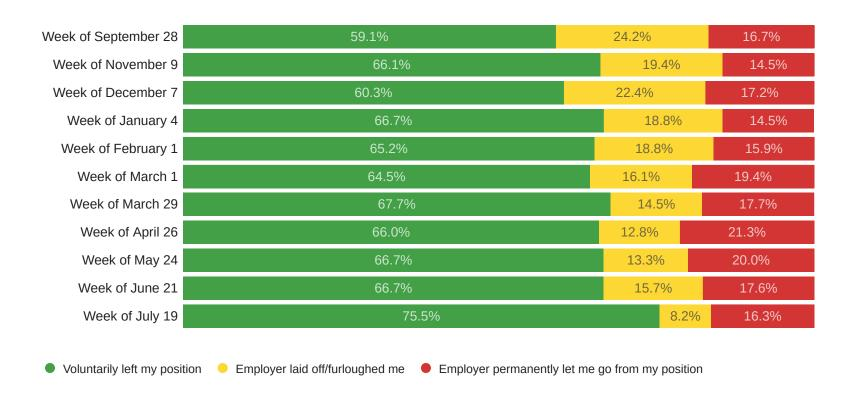


[If not employed] Are you currently receiving unemployment benefits?





[If not employed] If you are not currently working as a dental hygienist, please indicate the primary reason why.







[If not employed] If you voluntarily stopped working as a dental hygienist, please indicate the reason(s) why. (Choose all that apply.)

Voluntary reasons	Week of Nov 9	Week of Dec 7	Week of Jan 4	Week of Feb 1	Week of March 1	Week of March 29	Week of April 26	Week of May 24	Week of June 21	Week of July 19
I do not want to work as a dental hygienist until after the COVID-19 pandemic is under control		71.4%	64.4%	57.8%	47.5%	47.5%	38.1%	46.7%	35.3%	43.2%
I do not want to work as a dental hygienist until I receive the COVID-19 vaccine		-	-	28.9%	32.5%	19.0%	19.0%	20.0%	11.8%	0.0%
I have concerns about my employer's adherence to workplace/safety standards		62.9%	48.9%	40.0%	27.5%	38.1%	42.9%	33.3%	32.4%	32.4%
I have insufficient childcare available while working		22.9%	17.8%	24.4%	25.0%	26.2%	14.3%	13.3%	11.8%	13.5%
I have an underlying health condition		22.9%	20.0%	20.0%	12.5%	14.3%	11.9%	10.0%	14.7%	21.6%
Someone in my household has an underlying health condition		20.0%	22.2%	24.4%	20.0%	21.4%	21.4%	13.3%	14.7%	21.6%
I do not want to work as a dental hygienist any longer		11.4%	13.3%	8.9%	12.5%	9.5%	7.1%	16.7%	23.5%	16.2%
I have retired from practicing dental hygiene		14.3%	8.9%	17.8%	25.0%	23.8%	16.7%	23.3%	35.3%	29.7%
I am unable to tolerate wearing a mask or other PPE	9.8%	17.1%	13.3%	8.9%	5.0%	4.8%	7.1%	10.0%	11.8%	8.1%
I have accepted a non-dental hygienist position	7.3%	8.6%	15.6%	20.0%	12.5%	14.3%	7.1%	10.0%	17.6%	10.8%
My employer reduced my salary too much	7.3%	0.0%	6.7%	6.7%	2.5%	7.1%	4.8%	0.0%	2.9%	0.0%
I have moved to another state and am not licensed as a dental hygienist yet	2.4%	0.0%	0.0%	0.0%	0.0%	2.4%	4.8%	6.7%	2.9%	5.4%
I prefer not to say	2.4%	0.0%	2.2%	0.0%	0.0%	0.0%	0.0%	0.0%	0.0%	0.0%
Other reason	2.4%	0.0%	6.7%	4.4%	7.5%	9.5%	0.0%	6.7%	8.8%	5.4%
Number of Respondents:	41	35	45	45	40	42	31	30	34	37



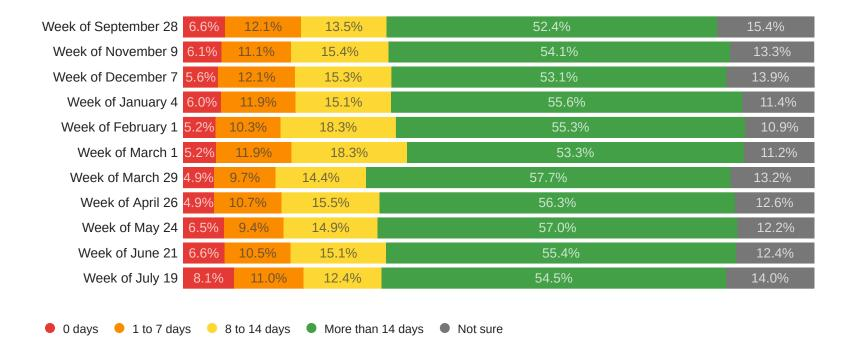
[If not employed] If your employer let you go from your position, please indicate the reason(s) why you are not currently practicing. (Choose all that apply.)

Let go reasons	Week of Nov 9	Week of Dec 7	Week of Jan 4	Week of Feb 1	Week of March 1	Week of March 29	Week of April 26	Week of May 24	Week of June 21	Week of July 19
I do not want to work as a dental hygienist until after the COVID-19 pandemic is under control	42.9%	47.8%	36.4%	41.7%	31.8%	40.0%	25.0%	26.7%	29.4%	50.0%
I do not want to work as a dental hygienist until I receive the COVID-19 vaccine		-	-	20.8%	9.1%	10.0%	0.0%	0.0%	0.0%	0.0%
I have concerns about my employer's adherence to workplace/safety standards		39.1%	36.4%	37.5%	40.9%	30.0%	12.5%	13.3%	29.4%	25.0%
I have an underlying health condition		43.5%	27.3%	41.7%	36.4%	35.0%	31.3%	26.7%	23.5%	25.0%
I have not yet found a new position		17.4%	36.4%	12.5%	22.7%	15.0%	18.8%	33.3%	35.3%	0.0%
My employer has low patient volume		30.4%	22.7%	20.8%	13.6%	15.0%	12.5%	0.0%	5.9%	0.0%
My employer has PPE on backorder/insufficient supply		13.0%	18.2%	8.3%	9.1%	10.0%	0.0%	0.0%	11.8%	0.0%
I am waiting to be rehired by my dental practice	19.0%	17.4%	22.7%	12.5%	18.2%	10.0%	6.3%	13.3%	5.9%	8.3%
I have insufficient childcare available while working	14.3%	4.3%	18.2%	8.3%	22.7%	10.0%	18.8%	0.0%	0.0%	0.0%
I do not want to work as a dental hygienist any longer	9.5%	4.3%	9.1%	16.7%	0.0%	15.0%	6.3%	6.7%	17.6%	8.3%
I have retired from practicing dental hygiene	4.8%	0.0%	9.1%	0.0%	0.0%	15.0%	12.5%	13.3%	17.6%	8.3%
I am employed in another type of dental-related position	0.0%	4.3%	0.0%	4.2%	4.5%	0.0%	6.3%	6.7%	5.9%	0.0%
I prefer not to say	0.0%	0.0%	0.0%	0.0%	4.5%	0.0%	12.5%	0.0%	0.0%	0.0%
Other reason	4.8%	8.7%	4.5%	8.3%	13.6%	15.0%	6.3%	13.3%	11.8%	25.0%
Number of respondents:	21	23	22	24	22	20	16	15	17	12



How many days' worth of the following PPE does the location where you primarily work have at this time?

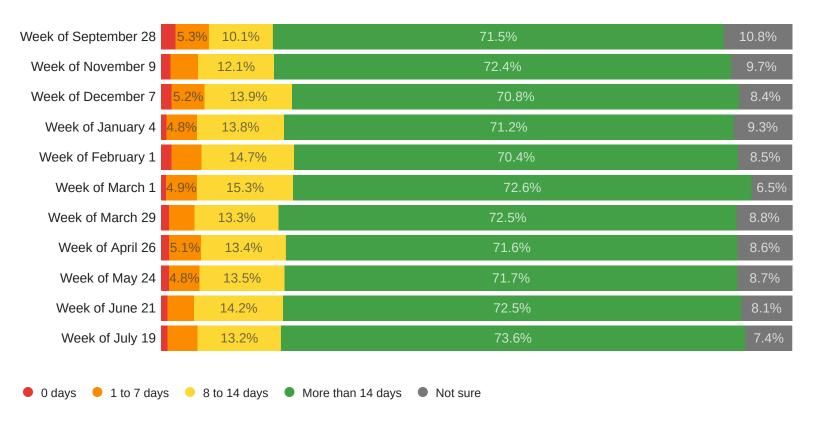
N95/KN95 masks





(continued) How many days' worth of the following PPE does the location where you primarily work have at this time?

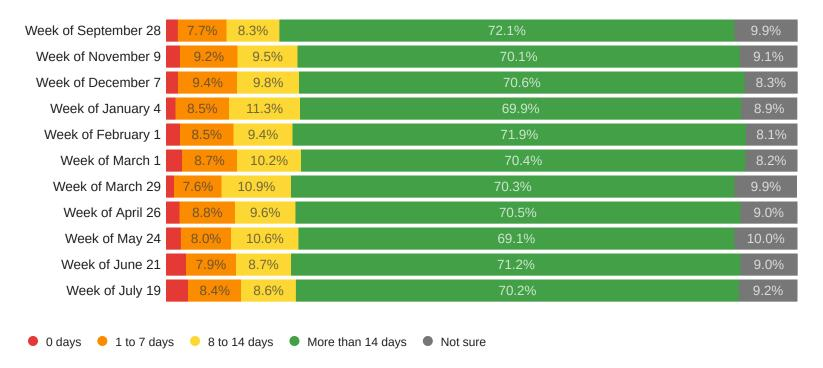
Surgical masks





(continued) How many days' worth of the following PPE does the location where you primarily work have at this time?

Face shields





(continued) How many days' worth of the following PPE does the location where you primarily work have at this time?

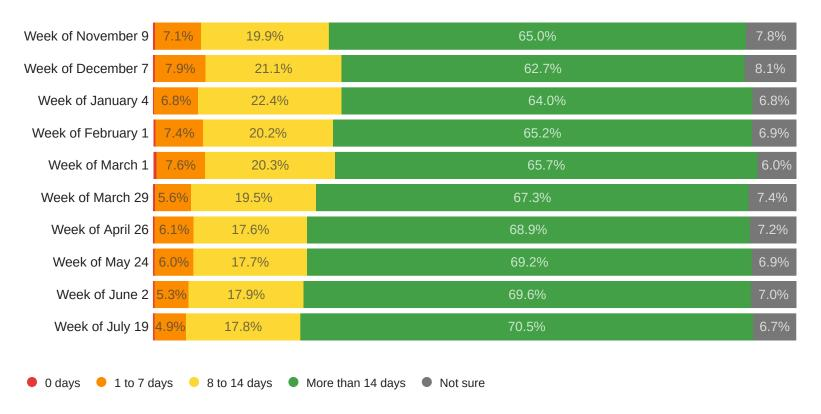
Gowns





(continued) How many days' worth of the following PPE does the location where you primarily work have at this time?

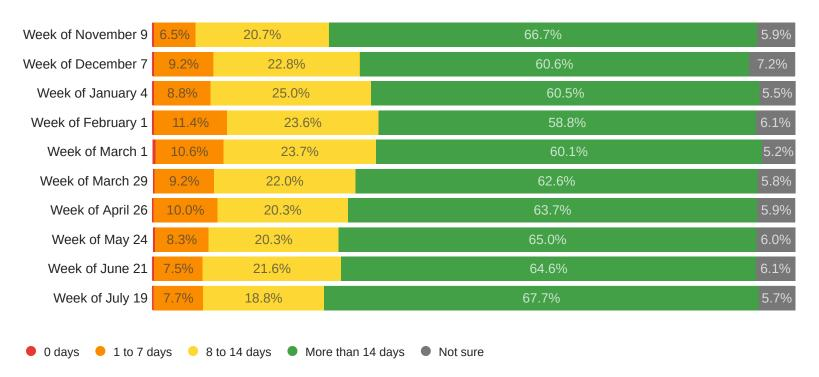
Disinfecting supplies (not included Week of Sept 28)





(continued) How many days' worth of the following PPE does the location where you primarily work have at this time?

Gloves (not included Week of Sept 28)





Number of responses:

Field	Responses
Wave 1 - Week of September 28	4,804
Wave 2 - Week of November 9	1,439
Wave 3 - Week of December 7	1,549
Wave 4 - Week of January 4	1,629
Wave 5 - Week of February 1	1,397
Wave 6 - Week of March 1	1,146
Wave 7 - Week of March 29	1,446
Wave 8 - Week of April 26	1,303
Wave 9 - Week of May 24	1,115
Wave 10 - Week of June 21	1,064
Wave 11 - Week of July 19	960